#### ENS **BRAKINA** 1 EMS (for documents) See upper left Signature Label required image 1 Dispatch Note 貼付用 Stick on item $0^{1}$ 2 貼付用 Customs declaration お客さま用 3 Sender's Copy Submit to the Post office (4) Post office's Copy 郵便局用

Number of labels printed: 4

Invoice cannot be printed.

- 1 The date and sender's signature are necessary.
- <sup>2</sup> Please stick on the item as shown in the image (How to stick on the label).

### (Examples of labels)

See upper left image

12 Dispatch Note, Customs declaration



3 Sender's Copy



4 Post office's Copy

How to stick on the label Separate the part that

isn't stuck on.



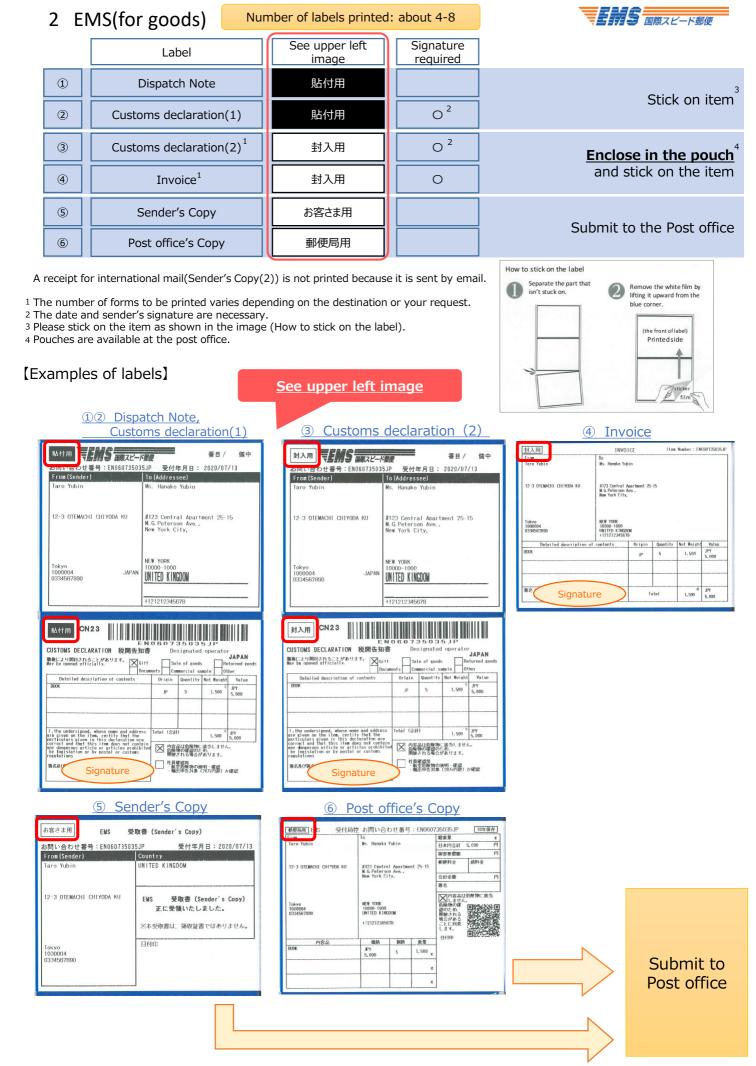
Remove the white film by

lifting it upward from the blue corner.

> (the front of label) Printedside



Submit to Post office



#### 3 Postal Parcel Number of labels printed: about 5-10 See upper left Signature Label required image 1 貼付用 Dispatch Note Stick on item $O^{2}$ 2 Customs declaration(1) 貼付用 Enclose in the pouch,4 $O^{2}$ Customs declaration(2)<sup>1</sup> 3 封入用 and stick on item Instructions to be given 4 貼付用 Stick on item by the sender Enclose in the pouch,4 封入用 Invoice<sup>1</sup> (5) 0 and stick on item 6 Sender's Copy お客さま用 Submit to Post office 7 Post office's Copy 郵便局用

A receipt for international mail(Sender's Copy(2)) is not printed because it is sent by email.

- <sup>1</sup> The number of forms to be printed varies depending on the destination or your request.
- $^{2}$  The date and sender's signature are necessary.
- <sup>3</sup> Please stick on the item as shown in the image (How to stick on the label).
- <sup>4</sup> Pouches are available at the post office.

### (Examples of labels)

### See upper left image

# 12 Dispatch Note,



### ⑤ Invoice

Signature

社員確認用 ・動室危険物の説明・確認 ・輸出甲告対象(20万円期)が確認

封入用	INV	DICE	[tem	Number:	
trom Taro Yubin	To Ms. Hanako Y	fubin			
12-3 OTEMACHT CHTYODA KU	#123 Central M. G. Peterson New York Cit	Apartment 25 Ave ly,	-15		
Tukro 1000004 0334567890	NEW YORK 10000-1000 UNITED KINI +1212123450				
Detailed description of contents		Origin	Quantity	Net Weight	Value
BOOK		JP	5	1,500	JPY 5, 000
	署名 Signature Signature		Total		JEY

### 3 Customs declaration (2)



# given by the sender

4 Instructions to be

Remove the white film by

lifting it upward from the blue corner.

(the front of label)

Printed side

How to stick on the label

isn't stuck on.

Separate the part that

given by the bender
I STRUCTIONS TO BE GIVEN BY THE SENDER (上依頼主指示華明) In case of non-delivery of the parcel. Every parcel returned of redirected shall be subjected to the persons rates are enablied.
この小包が万一お届け先に配達できなかった場合の取扱いを一つご指定ください。なお、返
送、転送の場合、料金がかかります。
Return to origin immediately by Air すみやかに返送 航空便
Return to sender After days   x by surface/SAL 上記の期間の満了後に返送 最も経済的な線路
Redirect Address 転送 転送先
Treat as abandoned 放棄

### Sender's Copy



### Post office's Copy



Submit to Post office

## 4 Registered mail (Small Packet, Printed Matter, Letter and Others)

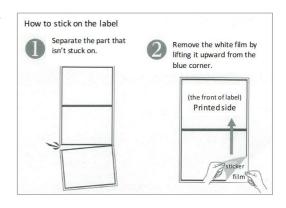


Number of labels printed: about 4



Invoice cannot be printed.

- <sup>1</sup> When the item's total value is more than 300 SDR, a Dispatch Note and a Customs Declaration (to be enclosed) are printed. (Enclose the Dispatch Note and Customs Declaration in the pouch and stick it on the item.)
- <sup>2</sup> The date and sender's signature are necessary.
- 3 Please stick on the item as shown in the image (How to stick on the label).



### (Examples of labels) Printed Matter (Registered mail)

### See upper left image

12 Dispatch Note, Customer's declaration





### [Note]

The 2D code and the type of service should not be printed on "Letters/Others (Registered)" labels.

Postage printed on labels is only the postage to register the item. Please add or fix the value by hand.



### Post office's Copy

UNITED KINGDOM

郵便料金 Postag

受付局控 10年保存

Name and Country of Destination

合計重量 Gross Weig

受付局日付印

500







Submit to Post Office

#### International ePacket Light 国際eパケットライト 5 International ePacket light Number of labels printed: about 5 See upper left Signature Label required image Dispatch Note 1 1 貼付用 Stick on item $O^2$ Customs declaration<sup>1</sup> 2 貼付用 Receipt for International Mail 3 お客さま用 (Sender's Copy) Receipt for International Mail Submit to Post office (4) 郵便局用 (Post office's Copy) Handling sheet Invoice cannot be printed. <sup>1</sup> When the item's total value is more than 300 SDR, a Dispatch Note and a Customs Declaration (to be enclosed) are printed. (Enclose the Dispatch Note and Customs Declaration in the pouch and stick it on the item.) <sup>2</sup> The date and sender's signature are necessary. How to stick on the label 3 Please stick on the item as shown in the image (How to stick on the label). Separate the part that Remove the white film by isn't stuck on. lifting it upward from the blue corner. (the front of label) **Printed side** (Examples of labels) See upper left image ①② Dispatch Note, 3 Receipt for International Mail 4 Receipt for International Mail **Customs declaration** (Sender's Copy) (Post office's Copy) お客さま用 ・ 本客さま用 ・ 本語いるも 番号: LX303655093JP eパケットライト 郵使局用 国際郵便物受領証 (受付局控) 番号: LX303655093JP プレ International el schol Uph I eパケットライト Bバケットフィト Small Packet わせ番号:LX303655093JP From (Sender) Name and Country of Destination From (Sender) Name and Country of Destination From (Sender) To (Addressee) Ms. Hanako Yubin UNITED KINGDOM UNITED KINGDOM 12-3 OTEMACHI CHIYODA KU 12-3 DTEMACH1 CHLYDDA KU #123 Central Apartment 25-15 M.G.Peterson Ave., New York City, 12-3 OTEMACHI CHIYODA KU 郵便料金 Postage 郵便料金 Postage 合計車量 Gross Weigh 合計重量 Gross Weigh m Small Packet 受付局日付印 Tokyo 1000004 0334567890 受付局日付印 NEW YORK UNITED KINGDOM CL 10年保存 +121212345678 職権により開封されることがあります。 May be opened officially. 図 内容品は危険物に参当します 危険物の経過のため、 開催される場合があります。 社員確認用 ・航空危険物の説明・確認 ・無出申告対象(20万円指)か確認 Signature Submit to Post office 5 Handling sheet 引渡証(eパケットライト) 差立局日付 郵便物の種類:国際 e パケットライト Lameray 511

迫跡番号

1年保存

8

9

10

LX303655093JP

3

5

## 6 Small Packets, Printed Matter, Letters and Others

 Label
 See upper left image
 Signature required

 ① Dispatch Note 1
 貼付用

 ② Customs declaration 1
 貼付用

Signature required

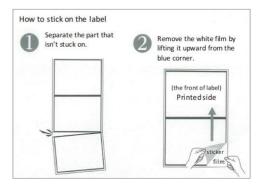
Signature required

Stick on item

Stick

Invoice cannot be printed.


- When the item's total value is more than 300 SDR, a Dispatch Note and a Customs Declaration (to be enclosed) are printed. (Enclose the Dispatch Note and Customs Declaration in the pouch and stick it on the item.)
- <sup>2</sup> The date and sender's signature are necessary.
- 3 Please stick on the item as shown in the image (How to stick on the label).



# [Examples of labels] Small packet

See upper left image





### [Note]

Regarding "letters/others" labels, the mailing type should not be printed on the upper right of the label.

### ② Customs declaration

